

WHITE DISTRIBUTION PAPER NORTHEASTERN PENNSYLVANIA ALONG THE EASTERN SEABOARD

INTRO

TRANSPORTATION RESOURCES

WORKFORCE

EDUCATION & TRAINING 20

COST ADVANTAGES & INCENTIVES

UTILITIES

ABOUT MERICLE

Contents

WELL KNOWN COMPANIES WITH

MAJOR DISTRIBUTION CENTERS

IN NORTHEASTERN PENNSYLVANIA

Adidas **American Eagle Outfitters** Costco

CVS Caremark Hudson's Bay ID Logistics Isuzu J.P. Boden Lennox Lowe's **McLane Company** Michaels **NBTY Neiman Marcus Group** Patagonia Signify (Philips) **The Home Depot** Rakuten Pepsico

Reynolds

Samsung

Spreetail

T.J. Maxx

True Value

Walmart

Wegmans

Tyson Foods

Northeastern Pennsylvania (NEPA), including the cities of Scranton, Pittston, Wilkes-Barre, and Hazleton, has become one of the leading logistics hubs along the Eastern Seaboard. The area has become a hotbed for direct-to-store, e-commerce, and last mile distribution operations.

This analysis of NEPA as a location for distribution centers was prepared by Mericle Commercial Real Estate Services, the largest privately-owned developer of industrial, flex, and office space along Pennsylvania's I-81 Corridor. Mericle lists firms such as Amazon.com, American Eagle Outfitters, Chewy.com, CVS Caremark, FedEx Logistics, ID Logistics, Isuzu, J.P. Boden, Lowe's, Michaels, NBTY, Pepsico, Rakuten, Reynolds Consumer Products, The Home Depot, The Neiman Marcus Group, and XPO Logistics, among its many distribution center tenants and clients.

For more about Mericle, visit mericle.com.

Amazon.com **AutoZone Big Lots Bimbo Bakeries** Chewy.com

......



RHOURS AMPZ OF BOUNDERS AMPZ OF BOUNDERS

CITIES WITHIN A FOUR-HOUR DRIVE FROM NEPA

A MAIN DRIVER OF NEPA'S GROWTH AS A

MAJOR DISTRIBUTION HUB

IS ITS PROXIMITY TO THE

LARGE POPULATION CENTERS

IN THE NORTHEAST U.S.

CLOSE TO 48 MILLION PEOPLE

LIVE WITHIN A

FOUR-HOUR DRIVE

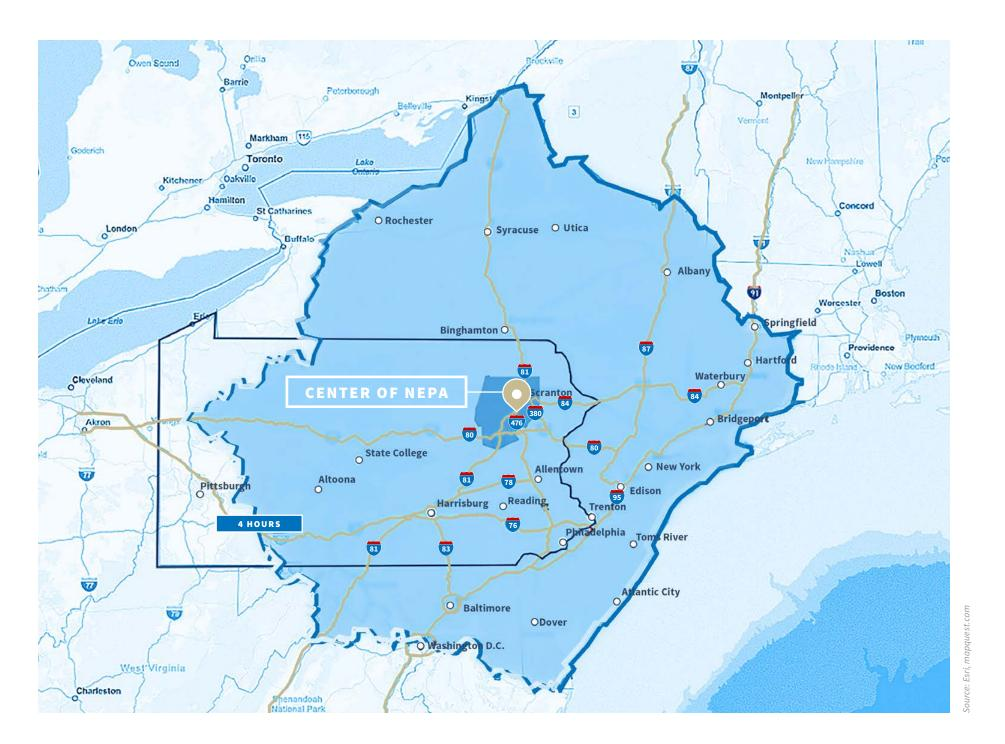
FROM THE CENTER OF NEPA.

ACCESS TO CONSUMPTION ZONES FROM CENTER OF NEPA

RADIUS	POPULATION	
100 Miles	16,244,489	
200 Miles	52,949,344	
300 Miles	72,254,189	0 10
400 Miles	82,866,386	Source: Esri
500 Miles	100,379,037	Sour

CITY DRIVE TIME

Allentown, PA	1:09
Binghamton, NY	1:15
Newburgh, NY	1:46
Philadelphia, PA	1:47
Harrisburg, PA	1:48
Reading, PA	1:55
Trenton, NJ	2:04
Edison, NJ	2:09
Wilmington, DE	2:09
State College, PA	2:11
New York City	2:12
White Plains, NY	2:15
Syracuse, NY	2:17
Altoona, PA	2:45
Waterbury, CT	2:47
Dover, DE	2:53
Albany, NY	2:54
Bridgeport, CT	2:58
Baltimore, MD	2:59
Hartford, CT	3:14
Rochester, NY	3:40
Arlington, VA	3:46
Washington D.C.	3:59



ROAD ACCESS

NEPA is in the center of the Boston/Washington Corridor and is at the confluence of five major highways.

Interstates 81, 80, 84, 380, and 476 meet here and provide excellent access to firms wishing to serve Maine to Virginia and west to Ohio. I-78 can be reached in less than one hour.

Interstates 81, 80, 84, and 380 are toll-free in NEPA, and there are no major bridges or tunnels in the region to delay truck departures or arrivals.

The region's main highway, I-81, runs from the US/Canadian border in the North to Knoxville, Tennessee in the South. I-81 intersects several major East-West highways, which include I-80 (access to New York City), I-78 (access to the Lehigh Valley and New Jersey), I-84/I-90 (access to Boston), I-76 (access to Pittsburgh and Philadelphia), I-70/I-270 (access to Washington DC), and I-83 (access to Baltimore).

NEPA is quickly accessible from major seaports along the East Coast. For example, estimated travel times from the nearest ports to the center of NEPA are as follows: Port of Philadelphia = 1:53, Port of New York and New Jersey = 2:28, Port of Baltimore = 3:03.

More than 100 million people, about one third of the nation's population, live within a 500 mile radius from NEPA. More than 52 million people live within 200 miles. New York City, Philadelphia, Harrisburg, and Syracuse can all be reached in less than two hours.

Numerous nationally-known truckload and less than truckload firms are active in NEPA including ABF Freight

System, A. Duie Pyle, Central Transport International, Estes

Express Lines, FedEx, J.B. Hunt Transport Services, New Penn

Motor Express, NFI Logistics, Old Dominion Freight Line, Pitt Ohio

Transportation Group, Prime, Inc., Schneider National, SAIA Motor

Freight Line, UPS, Ward Trucking, Western Express, and XPO Logistics.

Dozens of locally-owned trucking companies also serve the market.

UPS, FedEx Ground, FedEx Ship Center, and DHL have major facilities in NEPA. In 2016, FedEx Ground constructed a 310,000 square foot distribution center in Pittston Township in the center of NEPA.

AIR ACCESS

Northeastern Pennsylvania is served by two main airports, the Wilkes-Barre/Scranton International Airport and the Lehigh Valley Airport.

The Wilkes-Barre/Scranton International Airport (airport code AVP) currently offers daily arrivals and departures to major hubs in the East and Midwest with one-stop service to hundreds of destinations worldwide. Carriers include American, Delta, and United. The airport is also served by Aviation Technologies, one of the finest fixed-base operators in the Northeastern United States. Learn more at flyavp.com.

The Lehigh Valley International Airport (ABE) (flyabe.com) provides direct daily flights to Atlanta, Charlotte, Chicago, Denver, Detroit, Fort Lauderdale, Myrtle Beach, Newark, Nashville, Orlando, Philadelphia, Sarasota, St. Pete, and Punta Gorda.

RAIL ACCESS

.

Two Class I railroads (Norfolk Southern and Canadian Pacific) and several short lines serve the area. An inter-modal rail yard is operated in Taylor, near Scranton.

8

NEPA EXCELS AS AN E-COMMERCE FULFILLMENT LOCATION

With the evolution of online retailing and the push for ever-shorter delivery windows, e-commerce companies have sought out areas where they can establish strategically located and cost-efficient fulfillment operations. NEPA's combination of immediate interstate access, close proximity to the East Coast's consumption zones, availability of FedEx and UPS service, new speculative industrial development, affordable operating costs, and a great workforce backed by an exceptional higher education network, continues to drive logistics growth in the region.

A few of the companies operating e-commerce fulfillment centers in NEPA include Adidas, Amazon.com, American Eagle Outfitters, Chewy.com, Costco, CVS Caremark, J.P. Boden, Neiman Marcus, Rakuten, ShipMonk, and Spreetail.

.....





WHY HAS


NORTHEASTERN PENNSYLVANIA'S I-81 CORRIDOR

BECOME SO RELEVANT WHEN COMPANIES ARE SEEKING TO LOCATE DISTRIBUTION CENTERS?



American Eagle Outfitters opened a one million square foot e-commerce fulfillment center in Humboldt Industrial Park.

.



Bimbo Bakeries distributes its Entenmann's products from a 250,000 square foot building in CenterPoint Commerce & Trade Park.

.



Benco Dental, the nation's largest independent dental distributor, has its corporate HQ and main distribution center in a 272,800 square foot building in CenterPoint Commerce & Trade Park.

.

COMPARISON OF AVERAGE NNN BULK INDUSTRIAL LEASE RATES



ost

REAL ESTATE

Average industrial lease rates in NEPA are significantly lower than those in most major metro areas.

Research by Mericle Commercial
Real Estates Services compared
NNN lease rates in NEPA to those in
Long Island, New York; Northern and
Central New Jersey; and the Lehigh
Valley in Pennsylvania. On average,
asking rates for industrial space
in NEPA are 39% of those on Long
Island, 41% of those in Northern
New Jersey, 46% of those in Central
New Jersey, and 68% of those in the
Lehigh Valley.

Annual real estate taxes for industrial space are lower in NEPA, too. Taxes in NEPA are just 21% of those on Long Island, 35% of those in Northern New Jersey, 42% of those in Central New Jersey, and 75% of those in the Lehigh Valley.

 $SOURCES\ OF\ INFORMATION:\ 2Q\ 2023\ industrial\ market\ reports\ from\ the\ nation's\ top\ industrial\ real\ estate\ brokerage\ firms\ and\ loopnet.com.$

Despite its strong industrial growth since 2000, NEPA's unemployment rate continues to run higher than state and national averages.

The statistics in the table below detail how the region has compared to the state and nation in recent years.

According to the Pennsylvania Department of Labor & Industry, there are 60,420 people employed in the Transportation & Warehousing sector in the 10 counties that make up Northeastern Pennsylvania.

Labor availability for companies needing seasonal help is enhanced by the fact that there are close to **50,000 college students in the immediate NEPA area**, many of whom often seek part-time employment.

NEPA LABOR AVAILABILITY

YEAR	NEPA CIV. LABOR FORCE	EMPLOY.	UNEMPLOY.	NEPA	PA	US	
2023	278,400	265,600	12,800	4.6%	4.0%	3.4%	
2022	274,800	260,600	14,200	5.2%	4.4%	3.4%	
2021	267,900	248,200	19,700	7.3%	6.3%	5.4%	
2020	268,900	240,500	28,300	10.5%	9.1%	8.1%	
2019	277,700	263,700	14,000	5.0%	4.5%	3.7%	

The following statistics detail how Northeastern Pennsylvania's (defined by the Bureau of Labor Statistics as Wilkes-Barre, Scranton, and Hazleton) labor availability compares to those in nearby markets.

UNEMPLOYMENT RATE %

METROPOLITAN STATISTICAL AREA 2023 2022 2021 2020 5.4 Scranton-Wilkes-Barre-Hazleton, PA 8.8 4.6 5.5 9.0 New York-Newark-Jersey-City, NY/NJ 4.0 3.7 4.4 8.8 9.5 Philadelphia-Camden-Wilmington, PA/NJ/DE 3.1 4.4 7.3 7.9 4.7 Allentown-Bethlehem-Easton, PA 3.3 7.3 7.4 4.3 4.4 Reading, PA 7.6 3.2 4.8 4.3 7.5 2.6 Lebanon, PA 6.3 6.5 3.8 4.0 York-Hanover, PA 2.7 6.0 3.9 4.1 6.3 Trenton, NJ 2.6 3.1 6.2 3.6 Harrisburg-Carlisle, PA 2.7 6.1 3.7 3.8 6.4 Lancaster, PA 2.4 5.6 5.8 3.4 3.8 Hagerstown-Martinsburg, MD 2.5 5.0 6.2 3.8 4.1

Sources: PA Dept. of Labor & Industry and bls.gov

LABOR MANAGEMENT

The rate of unionization of private employers in NEPA has been steadily declining since the 1980s. In 1986, 18.4% of the private workforce in NEPA was unionized. By 2022, the percentage had dropped to 9.4%



LABOR COST

NEPA's very affordable cost of living contributes to the region's wage rates being cost competitive when compared to those in other metro areas.

TRANSPORTATION AND MATERIAL MOVING OCCUPATIONS

MSA	MEDIAN HOURLY WAGE	MEAN HOURLY WAGE	ANNUAL MEAN WAGE	
Lebanon, PA	\$17.46	\$18.49	\$38,470	
Trenton, NJ	\$18.86	\$19.61	\$40,790	
Lancaster, PA	\$18.65	\$19.69	\$40,950	
York-Hanover, PA	\$18.66	\$19.83	\$41,250	
Scranton-Wilkes-Barre-Hazleton, PA	\$18.74	\$19.99	\$41,580	
Hagerstown-Martinsburg, MD	\$18.56	\$20.26	\$42,140	
Reading, PA	\$18.61	\$20.46	\$42,560	
Philadelphia-Camden-Wilmington, PA-NJ-DE-MD	\$18.56	\$20.87	\$43,410	
Harrisburg-Carlisle, PA	\$19.15	\$21.04	\$43,770	
Allentown-Bethlehem-Easton, PA	\$20.08	\$21.40	\$44,510	
New York-Newark-Jersey City, NY-NJ-PA	\$19.39	\$24.20	\$50,330	

NEPA EMPLOYERS CONSISTENTLY PRAISE THE

PRODUCTIVITY OF THEIR WORKERS









21 COLLEGES AND UNIVERSITIES SERVE THE BUSINESS **COMMUNITY IN NORTHEASTERN PENNSYLVANIA**

In a February 20, 2020 article published by NC State

University, entitled, "Addressing Labor Shortages in Warehouse and DC Operations," author Robert Handfield, Ph.D. said, "The shortage of workers has hit the trucking and logistics industry particularly hard. Freight rates are on the rise, and there are signs that the shortages are unlikely to abate." NEPA is responding to this shortage through Supply Chain/Logistics/Information Systems and Business programs in many of its 21 Colleges and Universities.





LEHIGH

















Lehigh Carbon





WILKES



Bloomsburg UNIVERSITY.

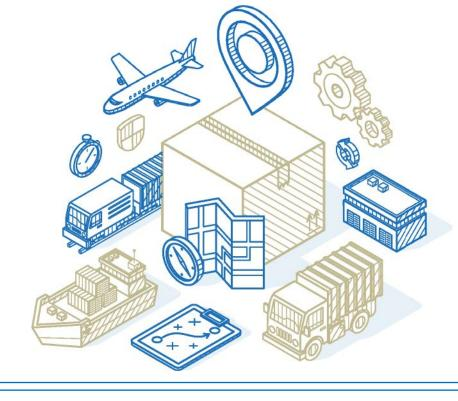


MISERICORDIA UNIVERSITY





The NEPA region boasts internationally ranked supply chain programs, outstanding business schools, and customized programs at area technical schools. Some of the institutions most actively engaged in programs that benefit supply chain/logistics operations include the following:



Five campuses of The Pennsylvania State University (psu.edu) are located in NEPA. In 2022, Penn State claimed the

No. 3 position in the Gartner biennial ranking of the nation's top 25 undergraduate supply chain management programs. In 2022, U.S. News & World Report ranked Penn State as having the No.4 best undergraduate supply chain management/logistics program in the nation.

For 18 consecutive years, the **University's Kania School of** Management has been included among **The Princeton Review's Best Business**

Schools. Scranton has also been included among the list of "Best On-Campus MBA Programs" in the most recent rankings. U.S. News & World Report's 2023 - 2024 rankings for the MBA program list the University's accounting specialty at No. 18, and the business analytics specialty at No. 24.

The Transportation Program at Johnson College (johnson.edu) provides certificates and degrees in Diesel **Preventative Maintenance Technology, Diesel Truck Technology and Heavy Equipment Technology.**



⊘ Scranton



Penn State University has four branch campuses in NEPA.

⊘ Wilkes-Barre

⊘ Hazleton

⊘ Schuylkill

SUPPLY CHAIN UNDERGRADUATE DEGREE PROGRAMS

Project and Supply Chain Mgmt.

SUPPLY CHAIN CERTIFICATE PROGRAMS

- ASCM CPIM Certificate
- Chain Mgmt.
- ERP/SAP Certificate
- Project Mgmt. Certificate
- Supply Chain Leadership
- Supply Chain Mgmt.
- Supply Chain Operations
- Supply Chain Risk Mgmt.

SUPPLY CHAIN OPEN ENROLLMENT AND CORPORATE (Custom Programs)

- APICS (The Association of Operations Mgmt.)
- CPIM (Certified Production) & Inventory Mgmt.)
- Professional)

- & Distribution Program)
- Supply Mgmt.)

SUPPLY CHAIN ONLINE GRADUATE PROGRAMS

- Graduate Certificate in Supply Chain Mgmt.

ASTL (AMERICAN SOCIETY OF TRANSPORTATION & LOGISTICS) CERTIFICATIONS

- Professional Designation in Logistics and Supply Chain Mgmt. (PLS)
- Certification in Transportation and Logistics (CTL)
- Distinguished Logistics Professional (DLP)

SUPPLY CHAIN SPECIAL FOCUS PROGRAMS

The Center for Supply Chain Research sponsors programs at Penn State focused on the evolution of robust supply chains in a global digital economy.

- Supply Chain Leaders Forum
- Supply Chain Talent Development Symposium

SUPPLY CHAIN OPEN ENROLLMENT PROGRAMS

Endorsed by the Council of Supply Chain Management Professionals, the Center and Penn State Executive Programs offer courses on an open-enrollment basis.

- Designing and Leading Competitive Supply Chains
- Processes and Tools for Supply Chain Success
- Achieving Supply Chain Transformation
- Aligning Supply Chain Organization
- Global Supply Chain Strategy and Risk Mgmt.

ASTL CERTIFICATIONS (AMERICAN SOCIETY OF **TRANSPORTATION AND LOGISTICS)**

- Professional Designation in Supply Chain Mgmt. (PLS)
- Certification in Transportation and Logistics (CTL)

THE UNIVERSITY **OF SCRANTON**

Graduate Certificates:

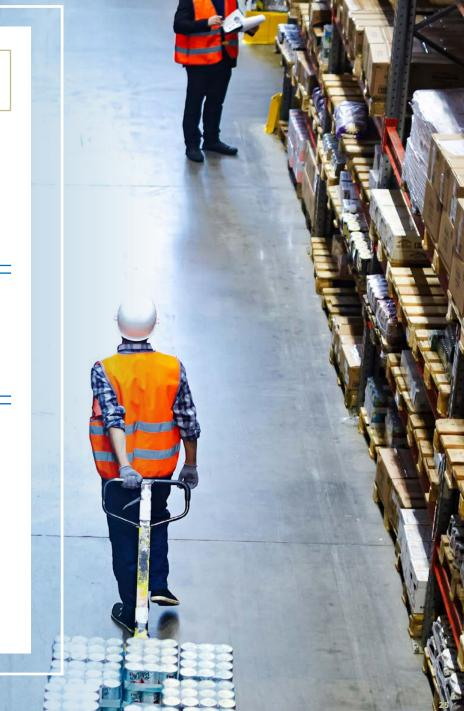
- SAP Certificate

JOHNSON COLLEGE

Johnson College offers Associate Degrees in a number of related fields including:

- Logistics and Supply Chain Mgmt.
- O Diesel Truck Technology

- Advanced Manufacturing Technology
- Heavy Equipment Technology






Johnson College continued...

In addition, Johnson College offers certificate programs in Building and Property Maintenance, Diesel Preventative Maintenance Technology, Industrial Technology, and Welding Technology. Customizable industry training is also available on request.

NORTHAMPTON COMMUNITY COLLEGE - MONROE COUNTY

LUZERNE COUNTY COMMUNITY COLLEGE

- Professional Truck Driving



TRAINING SUPPORT

GUARANTEED FREE TRAINING PROGRAM (WEDnetPA)

This program provides grants through the Pennsylvania Department of Community and Economic Development (DCED) for essential skills and advanced technology training. The maximum amount that can be provided is up to \$2,000 per eligible employee, not to exceed \$100,000 per eligible fiscal year.

To be eligible, employees must be full-time and earn at least \$12.00 per hour.

Training costs must be "reasonable" as defined by market rates and/or other criteria. Regardless of how it is conducted (classroom, online, etc.), each training session must be a minimum of 30 minutes in length and must start and be completed within the fiscal year (July 1 - June 30).

Training can be provided by a WEDnetPA partner institution, the company's in-house staff, or any third-party provider.

WORKFORCE INNOVATION & OPPORTUNITY ACT

This federal program, which is administered by local Workforce Development Boards (WDBs), provides grants to train individuals who meet certain eligibility requirements such as those who recently lost their job or are underemployed. The On-the-Job Training (OJT) Program can reimburse employers a portion of the salary of new hires in high priority occupations. Other programs may provide full or partial funding for classroom training to help individuals learn skills that are needed to find

a career in a high priority occupation that offers a family-sustaining wage. Eligibility requirements include those who:

- were recently laid-off or terminated from employment
- are unemployed
- are collecting Food Stamps or TANF
- are employed and their income is below the self-sufficiency guideline
- are a displaced homemaker
- are homeless

Visit <u>dced.pa.gov</u> to learn more about the Guaranteed Free Training Program. For more information about the Workforce Innovation and Opportunity Act, contact your local PA CareerLink® office.



Average Cost of Typical 4-Bedroom Home A little buys you a lot here. Lackawanna and Luzerne ounties include the cities Wilkes-Barre Pittston, and Hazleton.

COUNTY	STATE	AVG. SALES PRICE	AVG. PRICE/SF	AVG. ANNUAL R.E. TAXES
Lackawanna/Luzerne	PA	\$314,105	\$129	\$4,691
York	PA	\$382,217	\$149	\$6,586
Dauphin	PA	\$358,332	\$150	\$4,471
Cumberland	PA	\$419,340	\$156	\$4,478
Gloucester	NJ	\$412,487	\$156	\$8,700
Northampton	PA	\$465,910	\$169	\$7,785
Dutchess	NY	\$529,499	\$170	\$10,703
Lancaster	PA	\$437,487	\$177	\$5,540
New Castle	DE	\$469,576	\$180	\$3,318
Camden	NJ	\$421,622	\$188	\$9,832
Lehigh	PA	\$511,125	\$188	\$7,087
Hartford	CT	\$448,872	\$189	\$8,782
Burlington	NJ	\$457,123	\$192	\$8,860
Chester	PA	\$590,633	\$208	\$7,144
Price George's	MD	\$511,730	\$210	\$6,010
Delaware	PA	\$497,908	\$221	\$7,835
Orange	NY	\$547,973	\$223	\$12,253
Bucks	PA	\$594,178	\$226	\$7,229
Howard	MD	\$696,702	\$229	\$7,798
Anne Arundel	MD	\$579,243	\$233	\$4,785
Morris	NJ	\$707,511	\$247	\$13,612
Montgomery	PA	\$570,826	\$253	\$3,927
Somerset	NJ	\$607,100	\$259	\$10,683
Montgomery	MD	\$779,988	\$271	\$6,850
Essex	NJ	\$610,476	\$277	\$12,494
Fairfax	VA	\$941,444	\$279	\$8,763
Middlesex	NJ	\$609,939	\$280	\$11,248
Bergen	NJ	\$671,446	\$297	\$13,190
Union	NJ	\$653,435	\$297	\$12,592
Rockland	NY	\$794,244	\$305	\$17,151
Fairfield	CT	\$912,101	\$328	\$12,135
Suffolk	NY	\$869,128	\$352	\$13,094
Nassua	NY	\$755,722	\$377	\$14,689
Arlington	VA	\$1,220,531	\$425	\$11,319
Westchester	NY	\$1,239,087	\$441	\$21,957

Visit **discovernepa.com** to learn more about the thousands of quality of life amenities that make Northeastern Pennsylvania a great place to live.

LOCAL ECONOMIC REVITALIZATION TAX ASSISTANCE (LERTA)

Properties located in LERTA zones benefit from multi-year real estate tax abatements on improvements. In most cases, the three taxing bodies – the county, the school district, and the municipality - agree to the LERTA designation for specific properties.

There are several active LERTA sites in NEPA. CenterPoint Commerce & Trade Park near Pittston, Luzerne County is one of the largest business parks in the area. In CenterPoint, all sites are located in a LERTA zone that offers a 10 year, 100% real estate tax abatement on improvements.



STATE INCENTIVE PROGRAMS PENNSYLVANIA FIRST PROGRAM

This Pennsylvania Department of Community and Economic Development (DCED) program provides funding to companies that create/ retain a substantial number of jobs. Businesses can receive support in the form of grants, loans, and loan guarantees for job training, property acquisition, site preparation, land and building improvements, purchasing and/or upgrading machinery and equipment, infrastructure, environmental assessments and remediation, and working capital. The company must pay at least \$12.00/hour. A \$10 to \$1 private investment match is required. The max assistance is \$5,000 per job (discretionary). The program requires participants to commit to operating at the approved project site for a minimum of eight years.

Businesses must achieve one of the following standards within three years of receiving Pennsylvania First Program funding: (1) create or retain a minimum of 100 full-time jobs at the project site; (2) increase their full time employment within the commonwealth by at least 20%; (3) provide a substantial number of new, full-time employment opportunities within a high growth industry; or (4) create or retain fewer than 100 full-time jobs at project sites that are located in counties or communities suffering from high unemployment.

Source: realtor.com

PENNSYLVANIA INDUSTRIAL DEVELOPMENT AUTHORITY (PIDA)

This state program provides low interest, fixed rate loans for real estate (max 15 years) and machinery and equipment (max 10 years), for manufacturing, industrial, office, R&D firms, and others. Companies must apply through a certified economic development organization.

Typical interest rates in Pennsylvania range from 3.75% to 4.5% and the rate is subject to change quarterly. Companies must retain/create at least one full-time job for every \$75,000 borrowed. The max loan for real estate is \$2.25 million, and the max loan for M&E is \$400,000.

Please visit <u>dced.pa.gov</u> for more specific details and guidelines for all of Pennsylvania's incentive programs.



FOREIGN TRADE ZONES

There are more than 2,000 acres of Foreign Trade Zone (FTZ) land located in six NEPA business parks.

These lands are part of Foreign Trade Zone #24 under the auspices of the Eastern Distribution Center. Much of CenterPoint Commerce & Trade Park near Pittston, PA is in an FTZ. Sites in the Jessup Small Business Center and Valley View Business Park near Scranton, also have FTZ status.

FTZs encourage and expedite import/export cargo movements. These specially designated zones are considered outside the Customs territory of the United States, which means that merchandise can be stored, exhibited, assembled, manufactured, and processed without being subject to formal Customs entry procedures and payment of duties unless and until the merchandise enters the Customs territory for domestic consumption. FTZs offer a variety of benefits including duty deferral, relief from inverted tariffs, duty elimination on waste and scrap, duty exemption on re-exports, and no duties on domestic content, added value, and rejected or defective parts.



THIRD PARTY LOGISTICS


In addition to the dozens of truckload and less than truckload companies with operations in NEPA, there are also numerous national third party logistics (3PL) companies active here.

These include DHL, FedEx Supply Chain, ID Logistics, J.B. Hunt, Kenco, LeSaint Logistics, Neovia, NFI, OnTrac, Romark Logistics, ShipMonk, The Patton Logistics Group, and XPO Logistics. Mericle has provided space to most of these companies.

COLD CHAIN SPACE

Some of the nation's largest cold storage companies have major industrial facilities in NEPA.

For example, Americold, Arcadia Cold Storage & Logistics, Henningsen Cold Storage Company, RLS Logistics, and United States Cold Storage, Inc., together operate about one million square feet of cold chain space here. In addition, Prime Inc., one of North America's largest refrigerated trucking companies, has a large terminal in NEPA.





NATURAL GAS

NEPA is strategically located within Pennsylvania's Marcellus Shale Natural Gas Play. High pressure gas mains owned and maintained by UGI Penn Natural Gas provide service to area business parks.

The discovery of an estimated 500 trillion cubic feet of natural gas in the rock located under a 22.4 million acre area that covers much of NEPA and the Northern Tier of Pennsylvania has had an enormous impact on the regional economy. The Marcellus Shale region has been recognized as the "largest unconventional natural gas reserve in the world."

Thousands of acres in NEPA and the Northern
Tier have been leased by natural gas
companies. Billions of dollars have been
invested here by Southwest US energy
companies. Because of this investment in
Marcellus Shale, NEPA is expected to have
access to abundant and affordable natural gas
for decades to come.

.

WATER

Water quality and pressures are very good in the area. In fact, in some business parks, companies choose to install pressure reducers to control water pressure to their buildings.

Water is primarily supplied in NEPA by Pennsylvania American Water Company (PAWC). A subsidiary of American Water (NYSE: AWK), PAWC is the largest investorowned water utility in Pennsylvania, providing high-quality and reliable water and/or wastewater services to approximately 2.4 million people. Each year, Pennsylvania American Water invests approximately \$300 million-\$350 million to upgrade its water and wastewater systems. In addition, PAWC proactively replaces aging pipes, valves, service lines and other parts of its more than 11,000-mile network of water and sewer mains to enhance water quality, service reliability, and fire protection.

...............

SANITARY SEWER

All of NEPA's business parks are served by modern sanitary sewer systems. Several local sewage treatment facilities can accept large amounts of biochemical oxygen demand (BOD) and suspended solids without requiring businesses to pre-treat their effluent.

ELECTRIC

.

Power is supplied to several local industrial and office parks via PPL Electric Utilities and UGI Utilities. In most parks, buildings can be serviced with at least 4,000 Amps of power.

NEPA offers some of the lowest power costs of electricity in the Mid-Atlantic and New England regions.

TELECOMMUNICATIONS

Numerous telecom vendors, including Verizon, Frontier Communications, CenturyLink, PenTeleData, and Comcast provide fiber, copper, and cable service to local business parks.

Comcast Business has made one of its most significant infrastructure investments to bring its national, private fiber-optic network to the buildings and sites in CenterPoint Commerce & Trade Park near Pittston.

Park tenants can access secure, scalable, high-performance dedicated internet and point-to-point and multipoint connectivity – optimized for businesses with multiple locations – within 30 days of order.

.....







ABOUT MERICLE

FIND YOUR SPACE IN NORTHEASTERN PENNSYLVANIA

Mericle Commercial Real Estate Services is the largest privately-owned developer of investment grade industrial, office, and flex buildings and sites along Pennsylvania's I-81 Corridor.

Since its founding in Wilkes-Barre, Pennsylvania in 1985, Mericle has developed buildings in 17 Northeastern Pennsylvania business parks.

More than 20,000 people work in approximately 28 million square feet Mericle has developed in the region.

Mericle is a vertically-integrated "master builder" with approximately 350 in-house professionals with expertise in all aspects of commercial real estate development and construction.

The Mericle team includes LEED-certified architects, land planners, heavy equipment operators, engineers, surveyors, licensed electricians, plumbers, carpenters, certified public accountants, inhouse legal counsel, leasing and marketing professionals, property managers, landscapers, and more.

Mericle's full-time, in-house Property Management Department provides 24/7 maintenance services to its tenants in NEPA.

The company has never missed a tenant's occupancy deadline.

In addition to regularly constructing buildings on speculation,

Mericle also prepares sites in advance for new construction.

Through its ReadyToGo!™Program, Mericle is fully developing
pad sites in business parks throughout NEPA. Mericle's Design

Department obtains all necessary permits and approvals, and its
in-house Excavation Division, considered to be one of the largest
of its kind in the US, clears, grades, and compacts the ReadyToGo!™

Sites and makes them ready for the immediate construction of
building foundations.

Mericle makes these sites available for trailer parking until such time that it is ready to develop buildings on the parcels.

Among the well-known companies that occupy bulk industrial space developed by Mericle are Alexandria Moulding, Amazon.com, Benco Dental, Bimbo Bakeries, Chewy.com, Core-Mark, Corning, CVS Caremark, FedEx Supply Chain, ID Logistics, J.P. Boden, Michaels Stores, Neiman Marcus, Pepsico, Reynolds Consumer Products, ShipMonk, The Home Depot, and XPO Logistics.

