

INTRO

TRANSPORTATION RESOURCES

WORKFORCE 12

EDUCATION & TRAINING 20

COST ADVANTAGES & INCENTIVES

UTILITIES

ABOUT MERICLE

Contents



WELL KNOWN COMPANIES WITH

MAJOR DISTRIBUTION CENTERS

IN NORTHEASTERN PENNSYLVANIA

CVS Caremark

AutoZone

Neiman Marcus Group Patagonia

Sara Lee Signify (Philips)

The Home Depot **Tootsie Roll**

Wegmans

Pepsico Reynolds

Spreetail

T.J. Maxx

True Value

Tyson Foods Walmart

Northeastern Pennsylvania (NEPA), including the cities of Scranton, Pittston, Wilkes-Barre, and Hazleton, has become one of the leading logistics hubs along the Eastern Seaboard. The area has become a hotbed for direct-to-store, e-commerce, and last mile distribution operations.

This analysis of NEPA as a location for distribution centers was prepared by Mericle Commercial Real Estate Services, the largest privately-owned developer of industrial, flex, and office space along Pennsylvania's I-81 Corridor. Mericle lists firms such as Amazon.com, American Eagle Outfitters, CVS Caremark, FedEx Ground, FedEx Supply Chain, Isuzu, J.P. Boden, Lowe's, Michaels, NBTY, Pepsico, Rakuten, Reynolds Consumer Products, The Home Depot, The Neiman Marcus Group, and XPO Logistics, among its many distribution center tenants and clients.

For more about Mericle, visit mericle.com.

......

Adidas Amazon.com **American Eagle Outfitters Big Lots Bimbo Bakeries** Chewy.com Costco

J.P. Boden Lennox Lowe's Michaels

FedEx Ground

Johnson & Johnson

Isuzu

Rakuten



TROUNE PA'S DISTRIBUTION

CITIES WITHIN A FOUR-HOUR DRIVE FROM NEPA

A MAIN DRIVER OF NEPA'S GROWTH AS A

MAJOR DISTRIBUTION HUB

IS ITS PROXIMITY TO THE

LARGE POPULATION CENTERS

IN THE NORTHEAST U.S.

CLOSE TO 48 MILLION PEOPLE

LIVE WITHIN A

FOUR-HOUR DRIVE

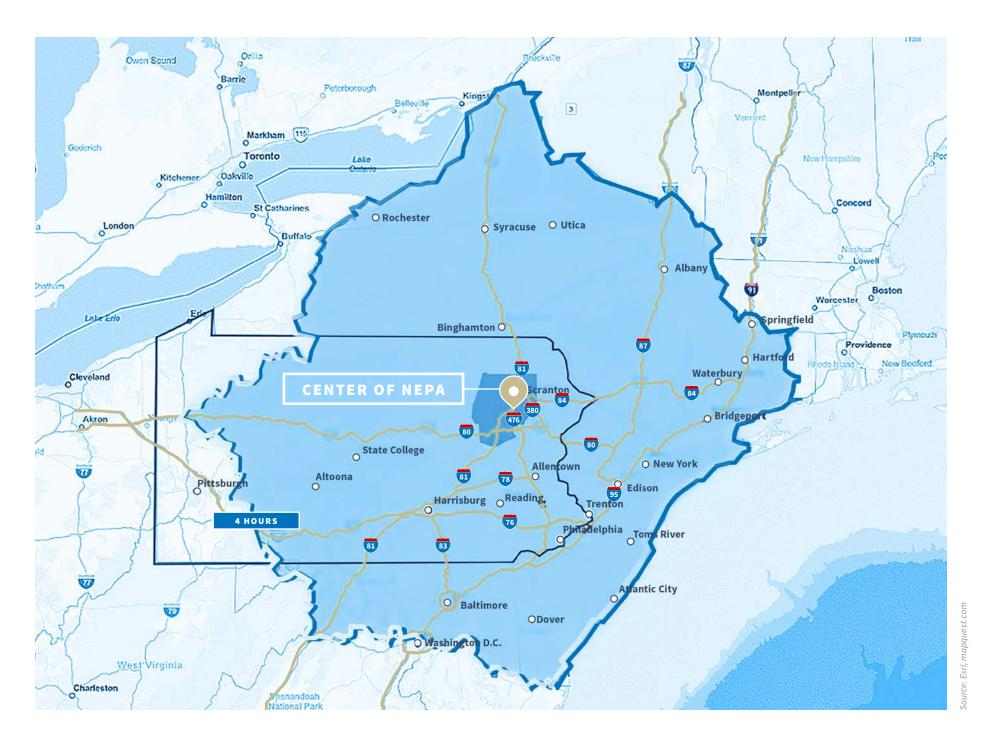
FROM THE CENTER OF NEPA.

ACCESS TO CONSUMPTION ZONES FROM CENTER OF NEPA

RADIUS	POPULATION	
100 Miles	16,244,489	
200 Miles	52,949,344	
300 Miles	72,254,189	0 10
400 Miles	82,866,386	Ce: Esri
500 Miles	100,379,037	Source:

CITY DRIVE TIME

Allentown, PA	1:09
Binghamton, NY	1:15
Newburgh, NY	1:46
Philadelphia, PA	1:47
Harrisburg, PA	1:48
Reading, PA	1:55
Trenton, NJ	2:04
Edison, NJ	2:09
Wilmington, DE	2:09
State College, PA	2:11
New York City	2:12
White Plains, NY	2:15
Syracuse, NY	2:17
Altoona, PA	2:45
Waterbury, CT	2:47
Dover, DE	2:53
Albany, NY	2:54
Bridgeport, CT	2:58
Baltimore, MD	2:59
Hartford, CT	3:14
Rochester, NY	3:40
Arlington, VA	3:46
Washington D.C.	3:59
	1



ROAD ACCESS

NEPA is in the center of the Boston/Washington Corridor and is at the confluence of five major highways.

Interstates 81, 80, 84, 380, and 476 meet here and provide excellent access to firms wishing to serve Maine to Virginia and west to Ohio.

I-78 can be reached in less than one hour.

Interstates 81, 80, 84, and 380 are toll-free in NEPA, and there are no major bridges or tunnels in the region to delay truck departures or arrivals.

The region's main highway, I-81, runs from the US/Canadian border in the North to Knoxville, Tennessee in the South. I-81 intersects several major East-West highways, which include I-80 (access to New York City), I-78 (access to the Lehigh Valley and New Jersey), I-84/I-90 (access to Boston), I-76 (access to Pittsburgh and Philadelphia), I-70/I-270 (access to Washington DC), and I-83 (access to Baltimore).

NEPA is quickly accessible from major seaports along the East Coast. For example, estimated travel times from the nearest ports to the center of NEPA are as follows: Port of Philadelphia = 1:53, Port of New York and New Jersey = 2:28, Port of Baltimore = 3:03.

More than 100 million people, about one third of the nation's population, live within a 500 mile radius from NEPA. More than 52 million people live within 200 miles. New York City, Philadelphia, Harrisburg, and Syracuse can all be reached in less than two hours.

Numerous nationally-known truckload and less than truckload firms are active in NEPA including ABF Freight System, A. Duie Pyle, Central Transport International, Estes Express Lines, FedEx, J.B. Hunt Transport Services, New Penn Motor Express, NFI Logistics, Old Dominion Freight Line, Pitt Ohio Transportation Group, Prime, Inc., R+L Carriers, Schneider National, SAIA Motor Freight Line, UPS, Ward Trucking, Western Express, XPO Logistics, and YRC Freight. Dozens of locally-owned trucking companies also serve the market.

UPS, FedEx Ground, FedEx Express, and FedEx SmartPost have major facilities in NEPA. In 2016, FedEx Ground constructed a 310,000 square foot distribution center in Pittston Township in the center of NEPA.

AIR ACCESS

Northeastern Pennsylvania is served
by two main airports, the Wilkes-Barre/
Scranton International Airport and the Lehigh
Valley Airport.

The Wilkes-Barre/Scranton International Airport (airport code AVP) currently offers daily arrivals and departures to major hubs in the East and Midwest with one-stop service to hundreds of destinations worldwide. Carriers include American, Delta, and United. The airport is also served by Aviation Technologies, one of the finest fixed-base operators in the Northeastern United States. Learn more at flyavp.com.

The Lehigh Valley International Airport (ABE) (flyabe.com) provides direct daily flights to Atlanta, Charlotte, Chicago, Newark, Detroit, Orlando, Savannah, and Punta Gorda.

RAIL ACCESS

.

Two Class I railroads (Norfolk Southern and Canadian Pacific) and several short lines serve the area. An inter-modal rail yard is operated in Taylor, near Scranton.

8

NEPA EXCELS AS AN E-COMMERCE FULFILLMENT LOCATION

With the evolution of online retailing and the push for evershorter delivery windows, e-commerce companies have sought out areas where they can establish strategically located and cost-efficient fulfillment operations. NEPA's combination of immediate interstate access, close proximity to the East Coast's consumption zones, availability of FedEx and UPS service, new speculative industrial development, affordable operating costs, and a great workforce backed by an exceptional higher education network, continues to drive logistics growth in the region.

A few of the companies operating e-commerce fulfillment centers in NEPA include, Adidas, Amazon.com, American Eagle Outfitters, Chewy.com, Costco, CVS Caremark, J.P. Boden, Rakuten, and Spreetail.





WHY HAS


NORTHEASTERN PENNSYLVANIA'S I-81 CORRIDOR

BECOME SO RELEVANT WHEN COMPANIES ARE SEEKING TO LOCATE DISTRIBUTION CENTERS?



American Eagle Outfitters opened a one million square foot e-commerce fulfillment center in Humboldt Industrial Park.

.



Bimbo Bakeries distributes its Entenmann's products from a 250,000 square foot building in CenterPoint Commerce & Trade Park.

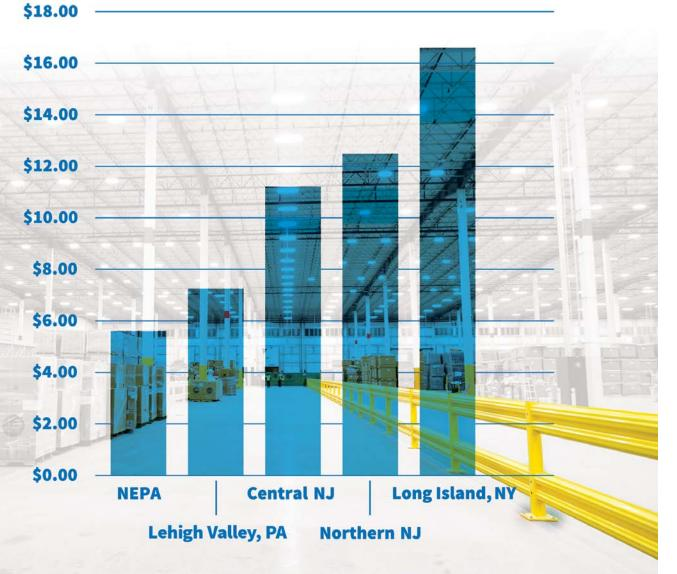
.



Benco Dental, the nation's largest independent dental distributor, has its corporate HQ and main distribution center in a 272,800 square foot building in CenterPoint Commerce & Trade Park.

.

COMPARISON OF AVERAGE NNN BULK INDUSTRIAL LEASE RATES + ANNUAL REAL ESTATE TAXES



cost

REAL ESTATE

Average industrial lease rates in NEPA are significantly lower than those in most major metro areas.

Research by Mericle Commercial
Real Estates Services compared
NNN lease rates in NEPA to those in
Long Island, New York; Northern and
Central New Jersey; and the Lehigh
Valley in Pennsylvania. On average,
asking rates for industrial space
in NEPA are 39% of those on Long
Island, 48% of those in Northern
New Jersey, 53% of those in Central
New Jersey, and 80% of those in the
Lehigh Valley.

Annual real estate taxes for industrial space are lower in NEPA, too. Taxes in NEPA are just 21% of those on Long Island, 35% of those in Northern New Jersey, 42% of those in Central New Jersey, and 75% of those in the Lehigh Valley.

 $SOURCES\ OF\ INFORMATION:\ 2020\ industrial\ market\ reports\ from\ the\ nation's\ top\ industrial\ real\ estate\ brokerage\ firms\ and\ loopnet.com.$

LABOR AVAILABILITY

Despite its strong industrial growth since 2000, NEPA's unemployment rate continues to run higher than state and national averages.

The statistics in the table below detail how the region has compared to the state and nation in recent years.

According to the Pennsylvania Department of Labor & Industry, there are 956 employers in the Transportation & Warehousing sector in the 10 counties that make up Northeastern Pennsylvania. Together, these companies employ 37,341 people.

Labor availability for companies needing seasonal help is enhanced by the fact that there are more than 51,000 college students in the immediate NEPA area, many of whom often seek part-time employment.

NEPA LABOR AVAILABILITY

YEAR	NEPA CIV. LABOR FORCE	EMPLOY.	UNEMPLOY.	NEPA	PA	US
2020	263,276	239,980	23,296	8.8%	7.7%	6.9%
2019	276,500	261,700	14,800	5.4%	4.4%	3.7%
2018	276,500	262,600	13,800	5.0%	4.2%	3.9%

The following statistics detail how Northeastern Pennsylvania's (defined by the Bureau of Labor Statistics as Wilkes-Barre, Scranton, and Hazleton) labor availability compares to those in nearby markets.

UNEMPLOYMENT RATE %

METROPOLITAN STATISTICAL AREA 2021 2020 2019 Scranton-Wilkes-Barre-Hazleton, PA 8.8 5.4 9.0 New York-Newark-Jersey-City, NY/NJ 9.5 4.0 8.8 Philadelphia-Camden-Wilmington, PA/NJ/DE 7.3 4.7 7.9 Allentown-Bethlehem-Easton, PA 7.3 7.4 4.3 Reading, PA 7.6 7.5 4.3 Lebanon, PA 3.8 6.3 6.5 York-Hanover, PA 6.0 3.9 6.3 Trenton, NJ 5.1 3.6 6.2 Harrisburg-Carlisle, PA 3.7 6.1 Lancaster, PA 5.6 5.8 3.4 Hagerstown-Martinsburg, MD 5.0 6.2 3.8

Sources: PA Dept. of Labor & Industry and bls.gov | 2021 unemployment rates are for March.

LABOR MANAGEMENT

The rate of unionization of private employers in NEPA has been steadily declining since the 1980s. In 1986, 18.4% of the private workforce in NEPA was unionized. By 2019, the percentage had dropped to 8.6%.



LABOR COST

NEPA's very affordable cost of living contributes to the region's wage rates being cost competitive when compared to those in other metro areas.

TRANSPORTATION AND MATERIAL MOVING OCCUPATIONS

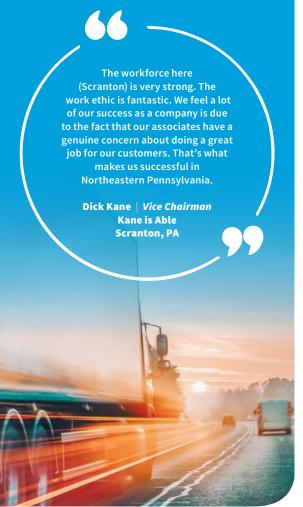
MSA	MEDIAN HOURLY WAGE	MEAN HOURLY WAGE	ANNUAL MEAN WAGE	
Lebanon, PA	\$14.74	\$15.97	\$33,220	
Scranton-Wilkes-Barre-Hazleton, PA	\$15.05	\$16.62	\$34,560	
Lancaster, PA	\$15.22	\$16.71	\$34,750	
York-Hanover, PA	\$16.31	\$16.93	\$35,120	
Hagerstown-Martinsburg, MD	\$14.58	\$17.11	\$35,590	(61)
Reading, PA	\$15.79	\$17.18	\$35,730	1ay, 20
Allentown-Bethlehem-Easton, PA	\$15.63	\$17.25	\$35,880	asofA
Philadelphia-Camden-Wilmington, PA-NJ-DE-MD	\$15.53	\$17.56	\$36,520	vages
Harrisburg-Carlisle, PA	\$16.36	\$17.85	\$37,120	J) vog.
Trenton, NJ	\$17.26	\$19.23	\$39,990	Source: bls.gov (wages as of May, 2019)
New York-Newark-Jersey City, NY-NJ-PA	\$16.71	\$20.29	\$42,200	Sour

NEPA EMPLOYERS CONSISTENTLY PRAISE THE

PRODUCTIVITY OF THEIR WORKERS









21 COLLEGES AND UNIVERSITIES

SERVE THE BUSINESS COMMUNITY

IN NORTHEASTERN PENNSYLVANIA

In a February 20, 2020 article published by NC State in Warehouse and DC Operations," author Robert hit the trucking and logistics industry particularly hard. Freight rates are on the rise, and there are signs that the shortages are unlikely to abate." NEPA is responding to this shortage through Supply Chain/Logistics/Information Systems and Business

University, entitled, "Addressing Labor Shortages Handfield, Ph.D. said, "The shortage of workers has programs in many of its 21 Colleges and Universities.



















Northampton

Community College

SCRANTON.

MISERICORDIA UNIVERSITY







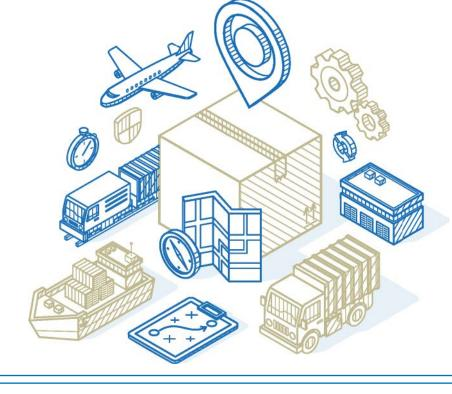
WILKES



Bloomsburg UNIVERSITY.



The NEPA region boasts internationally ranked supply chain programs, outstanding business schools, and customized programs at area technical schools. Some of the institutions most actively engaged in programs that benefit supply chain/logistics operations include the following:



Five campuses of The Pennsylvania State University (psu.edu) are located in

NEPA. In 2020, Penn State claimed the No. 1 position in the Gartner biennial ranking of the nation's top 25 undergraduate supply chain management programs. In 2020, U.S. News & World Report ranked Penn State as having the second best undergraduate supply chain management/logistics program in the nation.

......

For 15 consecutive years, the University of Scranton's (scranton.edu) Kania **School of Management has been** included among The Princeton Review's best business schools. U.S. News & World

Report has ranked three Kania School undergraduate programs among the top 40 in the United States in the business specialty lists of its 2021 Best Colleges guidebook. The accounting program ranked 44th and the finance program ranked 30th in the nation. The entrepreneurship program ranked 63th in the nation.

......

The Business Management - Logistics & **Supply Chain Management Track program** at Johnson College (johnson.edu)

prepares students for industry certification exams and entry-level management positions with career opportunities available in transportation, storage, inventory, quality control, and distribution supervision.

.







Lehigh Carbon









Penn State University has five branch campuses in NEPA.

- **⊘** Wilkes-Barre
- **⊘** Scranton
- ✓ Lehigh

- **⊘** Hazleton
- **⊘** Schuylkill

SUPPLY CHAIN UNDERGRADUATE DEGREE PROGRAMS

SUPPLY CHAIN CERTIFICATE PROGRAMS

SUPPLY CHAIN OPEN ENROLLMENT AND CORPORATE (Custom Programs)

- APICS (The Association of Operations Management)
- CPIM (Certified Production & Inventory Management)
- CSCP (Certified Supply Chain Professional)
- CLTD (Certified in Logistics, Transportation & Distribution Program)

 CPSM (Certified Professional in Supply Management)

SUPPLY CHAIN ONLINE GRADUATE PROGRAMS

- ✓ Graduate Certificate in Supply Chain Management

ASTL (AMERICAN SOCIETY OF TRANSPORTATION & LOGISTICS) CERTIFICATIONS

- Professional Designation in Logistics and Supply Chain Management (PLS)
- Certification in Transportation and Logistics (CTL)
- Distinguished Logistics Professional (DLP)

SUPPLY CHAIN SPECIAL FOCUS PROGRAMS

The Center for Supply Chain Research sponsors programs at Penn State focused on the evolution of robust supply chains in a global digital economy.

- Supply Chain TalentDevelopment Symposium

SUPPLY CHAIN OPEN ENROLLMENT PROGRAMS

Endorsed by the Council of Supply Chain Management Professionals, the Center and Penn State Executive Programs offer courses on an openenrollment basis.

- Applying Lean Principles Across the Supply Chain
- Designing and Leading Competitive Supply Chains
- Essentials of Supply Chain Management
- Processes and Tools for Supply Chain Success
- Achieving Supply Chain Transformation

- Supply Chain Collaboration and Alignment

ASTL CERTIFICATIONS (AMERICAN SOCIETY OF TRANSPORTATION AND LOGISTICS)

- Professional Designation in Supply Chain Mgmt. (PLS)
- Certification in Transportation and Logistics (CTL)

THE UNIVERSITY OF SCRANTON


Graduate Certificates

- Enterprise Resource Planning

JOHNSON COLLEGE

Johnson College offers Associate Degrees in a number of related fields including:

- Logistics and Supply Chain Management
- O Diesel Truck Technology



Johnson College continued...

- Electrical Engineering Technology
- Mechatronics Technology
- Advanced Manufacturing Technology


In addition, Johnson College offers certificate programs including Building and Property Management, Industrial Maintenance, Program Logic Controls (PLCs), OSHA Powered Industrial Truck Operator, OSHA General Industry & HAZWOPER Training, Online Software, IT & Web Development including Computer Security Technician, Computer Support Specialist, Computer Technician & Network Technician, Online Business & Project Management including Lean Enterprise Certification, Project Management Professional for PMP & Six Sigma. Customizable industry training is also available on request.

NORTHAMPTON COMMUNITY COLLEGE – MONROE COUNTY

- Truck Driver (CDL) Training
- Class A Truck Driving Program
- Class A Refresher Program
- Class B Truck Driving Program

LUZERNE COUNTY COMMUNITY COLLEGE

• Professional Truck Driving



TRAINING SUPPORT

GUARANTEED FREE TRAINING PROGRAM (WEDnetPA)

This program provides grants through the Pennsylvania Department of Community and Economic Development (DCED) for essential skills and advanced technology training. The maximum amount that can be provided is up to \$2,000 per eligible employee, not to exceed \$100,000 per eligible fiscal year. To be eligible, employees must be full-time and earn at least \$10.88 per hour.

Training costs must be "reasonable" as defined by market rates and/or other criteria. Regardless of how it is conducted (classroom, online, etc.), each training session must be a minimum of 30 minutes in length.

Training can be provided by a WEDnetPA partner institution, the company's in-house staff, or any third-party provider.

WORKFORCE INNOVATION & OPPORTUNITY ACT

This federal program, which is administered by local Workforce Development Boards (WDBs), provides grants to train individuals who meet certain eligibility requirements such as those who recently lost their job or are underemployed. The On-the-Job Training (OJT) Program can reimburse employers a portion of the salary of new hires in high priority occupations. Other programs may provide full or partial funding for classroom training to help individuals learn skills

that are needed to find a career in a high priority occupation that offers a family-sustaining wage. Eligibility requirements include those who:

- were recently laid-off or terminated from employment
- are unemployed
- are collecting Food Stamps or TANF
- are employed and their income is below the self-sufficiency guideline
- are a displaced homemaker
- are homeless



Average Cost of Typical 4-Bedroom Home A little buys you a lot here. Lackawanna and Luzerne ounties include Pittston. and Hazleton.

	COUNTY	STATE	AVG. SALES PRICE	AVG. PRICE/SF	AVG. ANNUAL R.E. TAXES
0	Lackawanna	PA	\$241,265.00	\$91.00	\$4,530.00
ŏ	Luzerne	PA	\$242,419.00	\$94.00	\$4,533.00
	York	PA	\$288,581.00	\$105.00	\$6,215.00
	Dauphin	PA	\$335,142.00	\$111.00	\$5,786.00
	Cumberland	PA	\$345,621.00	\$117.00	\$4,577.00
	Gloucester	NJ	\$313,629.00	\$118.00	\$9,828.00
	Lancaster	PA	\$310,855.00	\$126.00	\$5,020.00
	Northampton	PA	\$337,460.00	\$133.00	\$7,413.00
	Orange	NY	\$333,853.00	\$141.00	\$10,912.00
	Lehigh	PA	\$349,688.00	\$142.00	\$6,277.00
	Burlington	NJ	\$372,417.00	\$142.00	\$9,398.00
	Dutchess	NY	\$363,320.00	\$146.00	\$10,169.00
	Camden	NJ	\$411,461.00	\$152.00	\$11,851.00
	Hartford	СТ	\$404,088.00	\$155.00	\$9,707.00
	Montgomery	PA	\$408,373.00	\$156.00	\$6,849.00
	Chester	PA	\$495,201.00	\$160.00	\$7,403.00
	New Castle	DE	\$380,077.00	\$167.00	\$3,294.00
	Bucks	PA	\$476,822.00	\$181.00	\$7,283.00
	Prince Georges	MD	\$418,025.00	\$194.00	\$5,312.00
	Delaware	PA	\$492,627.00	\$195.00	\$8,953.00
	Howard	MD	\$565,370.00	\$204.00	\$6,954.00
	Morris	NJ	\$497,086.00	\$206.00	\$10,862.00
	Passaic	NJ	\$464,147.00	\$211.00	\$14,298.00
	Anne Arundel	MD	\$512,739.00	\$219.00	\$4,611.00
	Fairfield	CT	\$611,283.00	\$220.00	\$12,171.00
	Middlesex	NJ	\$555,844.00	\$225.00	\$11,689.00
	Somerset	NJ	\$561,610.00	\$228.00	\$12,350.00
	Suffolk	NY	\$538,539.00	\$233.00	\$11,372.00
	Rockland	NY	\$525,006.00	\$234.00	\$13,450.00
	Montgomery	MD	\$716,033.00	\$256.00	\$6,492.00
	Bergen	NJ	\$633,385.00	\$281.00	\$13,086.00
	Union	NJ	\$760,781.00	\$291.00	\$15,782.00
	Westchester	NY	\$765,423.00	\$291.00	\$19,651.00
	Essex	NJ	\$761,875.00	\$303.00	\$19,651.00 \$18,064.00 \$7,061.00 \$12,442.00 \$9,040.00
	Fairfax	VA	\$682,865.00	\$307.00	\$7,061.00
	Nassau	NY	\$648,945.00	\$331.00	\$12,442.00
	Arlington	VA	\$1,000,943.00	\$531.00	\$9,040.00

Visit **discovernepa.com** to learn more about the thousands of quality of life amenities that make Northeastern Pennsylvania a great place to live.

LOCAL ECONOMIC REVITALIZATION TAX ASSISTANCE (LERTA)

Properties located in LERTA zones benefit from multi-year real estate tax abatements on improvements. In most cases, the three taxing bodies – the county, the school district, and the municipality – agree to the LERTA designation for specific properties.

There are several active LERTA sites in NEPA. CenterPoint Commerce & Trade Park near Pittston, Luzerne County is one of the largest business parks in the area. In CenterPoint, all sites are located in a LERTA zone that offers a 10 year, 100% real estate tax abatement on improvements.



STATE INCENTIVE PROGRAMS

PENNSYLVANIA FIRST PROGRAM

This Pennsylvania Department of Community and Economic Development (DCED) program provides funding to companies that create/retain a substantial number of jobs. Businesses can receive support in the form of grants, loans, and loan guarantees for job training, property acquisition, site preparation, land and building improvements, purchasing and/or upgrading machinery and equipment, infrastructure, environmental assessments and remediation, and working capital. The company must pay at least \$10.88/hour. A \$10 to \$1 private investment match is required. The max assistance is \$5,000 per job (discretionary). The program requires participants to commit to operating at the approved project site for a minimum of eight years.

Businesses must achieve one of the following standards within three years of receiving Pennsylvania First Program funding: (1) create or retain a minimum of 100 full-time jobs at the project site; (2) increase their full time employment within the commonwealth by at least 20%; (3) provide a substantial number of new, full-time employment opportunities within a high growth industry; or (4) create or retain fewer than 100 full-time jobs at project sites that are located in counties or communities suffering from high unemployment.

PENNSYLVANIA INDUSTRIAL DEVELOPMENT AUTHORITY (PIDA)

This state program provides low interest, fixed rate loans for real estate (max 15 years) and machinery and equipment (max 10 years), for manufacturing, industrial, office, R&D firms, and others. Companies must apply through a certified economic development organization.

Typical interest rates in Pennsylvania range from 1.75% to 3.5% and the rate is subject to change quarterly. Companies must retain/create jobs (up to \$35,000 per job can be made available for retained jobs and up to \$50,000 per job for created jobs). The max loan for real estate is \$2.25 million, and the max loan for M&E is \$400,000.

Please visit dced.pa.gov for more specific details and guidelines for all of Pennsylvania's incentive programs.



FOREIGN TRADE ZONES

There are more than 2,000 acres of Foreign Trade Zone (FTZ) land located in six NEPA business parks.

These lands are part of Foreign Trade Zone #24 under the auspices of the Eastern Distribution Center. Much of CenterPoint Commerce & Trade Park near Pittston, PA is in an FTZ. Sites in the Jessup Small Business Center and Valley View Business Park near Scranton, also have FTZ status.

FTZs encourage and expedite import/export cargo movements. These specially designated zones are considered outside the Customs territory of the United States, which means that merchandise can be stored, exhibited, assembled, manufactured, and processed without being subject to formal Customs entry procedures and payment of duties unless and until the merchandise enters the Customs territory for domestic consumption. FTZs offer a variety of benefits including duty deferral, relief from inverted tariffs, duty elimination on waste and scrap, duty exemption on re-exports, and no duties on domestic content, added value, and rejected or defective parts.



THIRD PARTY LOGISTICS


In addition to the dozens of truckload and less than truckload companies with operations in NEPA, there are also numerous national third party logistics (3PL) companies active here.

These include DHL, FedEx Supply Chain, Innovel, Kane Warehousing, J.B. Hunt, LeSaint Logistics, Neovia, NFI, Penske Logistics, The Patton Logistics Group, Romark Logistics, Saddle Creek Logistics Services, and XPO Logistics. Mericle has provided space to most of these companies.

COLD CHAIN SPACE

Some of the nation's largest cold storage companies have major industrial facilities in NEPA.

For example, Henningsen Cold Storage Company,
United States Cold Storage, Inc., Americold, and RLS
Logistics, together operate about one million square
feet of cold chain space here. In addition, Prime Inc.,
one of North America's largest refrigerated trucking
companies, has a large terminal in NEPA.





NATURAL GAS

NEPA is strategically located within Pennsylvania's Marcellus Shale Natural Gas Play. High pressure gas mains owned and maintained by UGI Penn Natural Gas provide service to area business parks.

The discovery of an estimated 500 trillion cubic feet of natural gas in the rock located under a 22.4 million acre area that covers much of NEPA and the Northern Tier of Pennsylvania has had an enormous impact on the regional economy. The Marcellus Shale region has been recognized as the "largest unconventional natural gas reserve in the world."

Thousands of acres in NEPA and the Northern
Tier have been leased by natural gas
companies. Billions of dollars have been
invested here by Southwest US energy
companies. Because of this investment in
Marcellus Shale, NEPA is expected to have
access to abundant and affordable natural gas
for decades to come.

.

WATER

Water quality and pressures are very good in the area. In fact, in some business parks, companies choose to install pressure reducers to control water pressure to their buildings.

Water is primarily supplied in NEPA by Pennsylvania American Water Company (PAWC). A subsidiary of American Water (NYSE: AWK), PAWC is the largest investorowned water utility in Pennsylvania, providing high-quality and reliable water and/or wastewater services to approximately 2.4 million people. Each year, Pennsylvania American Water invests approximately \$300 million-\$350 million to upgrade its water and wastewater systems. In addition, PAWC proactively replaces aging pipes, valves, service lines and other parts of its more than 11,000-mile network of water and sewer mains to enhance water quality, service reliability, and fire protection.

...............

SANITARY SEWER

All of NEPA's business parks are served by modern sanitary sewer systems. Several local sewage treatment facilities can accept large amounts of biochemical oxygen demand (BOD) and suspended solids without requiring businesses to pre-treat their effluent.

ELECTRIC

.

Power is supplied to several local industrial and office parks via PPL Electric Utilities and UGI Utilities. In most parks, 4000 amp services are offered. NEPA offers some of the lowest power costs of electricity in the Mid-Atlantic and New England regions.

TELECOMMUNICATIONS

Numerous telecom vendors, including Verizon, Frontier Communications, Level 3, PenTeleData, and Comcast provide fiber, copper, and cable service to local business parks.

Comcast Business has made one of its most significant infrastructure investments to bring its national, private fiber-optic network to the buildings and sites in CenterPoint Commerce & Trade Park near Pittston.

Park tenants can access secure, scalable, high-performance dedicated internet and point-to-point and multipoint connectivity – optimized for businesses with multiple locations – within 30 days of order.

.







ABOUT

MERICLE

FIND YOUR SPACE IN NORTHEASTERN PENNSYLVANIA

Mericle Commercial Real Estate Services is the largest privatelyowned developer of investment grade industrial, office, and flex buildings and sites along Pennsylvania's I-81 Corridor.

Since its founding in Wilkes-Barre, Pennsylvania in 1985, Mericle has developed buildings in 15 Northeastern Pennsylvania business parks.

More than 17,000 people work in approximately 26 million square feet Mericle has developed in the region.

Mericle is a vertically-integrated "master builder" with approximately 350 in-house professionals with expertise in all aspects of commercial real estate development and construction.

The Mericle team includes LEED-certified architects, land planners, heavy equipment operators, engineers, surveyors, licensed electricians, plumbers, carpenters, certified public accountants, inhouse legal counsel, leasing and marketing professionals, property managers, landscapers, and more.

Mericle's full-time, in-house Property Management Department

provides 24/7 maintenance services to its tenants in NEPA.

The company has never missed a tenant's occupancy deadline.

In addition to regularly constructing buildings on speculation, Mericle also prepares sites in advance for new construction. Through its ReadyToGo!™Program, Mericle is fully developing pad sites in business parks throughout NEPA. Mericle's Design Department obtains all necessary permits and approvals, and its in-house Excavation Division, considered to be one of the largest of its kind in the US, clears, grades, and compacts the ReadyToGo!™ Sites and makes them ready for the immediate construction of building foundations.

Mericle makes these sites available for trailer parking until such time that it is ready to develop buildings on the parcels.

Among the well-known companies that occupy bulk industrial space developed by Mericle are Alexandria Moulding, Amazon.com, Benco Dental, Bimbo Bakeries, Core-Mark, Corning, CVS Caremark, FedEx Supply Chain, The Home Depot, J.P. Boden, Michaels Stores, Neiman Marcus, Pepsico, Reynolds Consumer Products, and XPO Logistics.



